

Ion resonance acceleration by dipolarization fronts: analytic theory and spacecraft observation

A.V. Artemyev, V. N. Lutsenko, A.A. Petrukovich

▶ To cite this version:

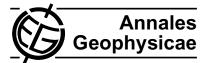
A.V. Artemyev, V. N. Lutsenko, A.A. Petrukovich. Ion resonance acceleration by dipolarization fronts: analytic theory and spacecraft observation. Annales Geophysicae, 2012, 30, pp.317-324. 10.5194/angeo-30-317-2012. insu-01179529

HAL Id: insu-01179529 https://insu.hal.science/insu-01179529

Submitted on 22 Jul 2015

HAL is a multi-disciplinary open access archive for the deposit and dissemination of scientific research documents, whether they are published or not. The documents may come from teaching and research institutions in France or abroad, or from public or private research centers. L'archive ouverte pluridisciplinaire **HAL**, est destinée au dépôt et à la diffusion de documents scientifiques de niveau recherche, publiés ou non, émanant des établissements d'enseignement et de recherche français ou étrangers, des laboratoires publics ou privés.





Ion resonance acceleration by dipolarization fronts: analytic theory and spacecraft observation

A. V. Artemyev^{1,2}, V. N. Lutsenko¹, and A. A. Petrukovich¹

¹Space Research Institute, RAS, Moscow, Russia ²UMR6115, LPC2E/CNRS – University of Orleans, Orleans, France

Correspondence to: A. V. Artemyev (artemyev@iki.rssi.ru)

Received: 7 September 2011 - Revised: 28 November 2011 - Accepted: 3 January 2012 - Published: 7 February 2012

Abstract. In this paper, we consider the mechanism of ion acceleration by dipolarization fronts in the Earth's magnetotail. The statistics of dipolarization front observations by Interball-tail have been collected from 1995 to 1998 (51 events). We demonstrate that near dipolarization fronts bursts of energetic ions are often observed with an average energy of about 100–200 keV. We develop the analytical model of the ion resonance interaction with dipolarization fronts to describe the observed acceleration. We compare the model and the observations to estimate the width of fronts along the dawn-dusk direction, R_y . The mean value is $\langle R_y \rangle \sim 6 R_E$.

Keywords. Magnetospheric physics (Magnetotail) – Space plasma physics (Charged particle motion and acceleration; Wave-particle interactions)

1 Introduction

During the last decade, multispacecraft missions (Cluster and THEMIS) reveal various mesoscale (a few R_E) transient structures in the Earth's magnetotail (see review by Sharma et al., 2008). These structures can be understood as spatially localized nonlinear current systems. The magnetic field of mesoscale structures is often comparable or stronger than the background magnetic field in the magnetotail. Of course, such mesoscale structures were observed by previous missions. However, now their inner geometry can be investigated with the multipoint analysis.

One of the mesoscale structures actively studied during the last years are dipolarization fronts (DFs) (Nakamura et al., 2009; Runov et al., 2009, 2011; Schmid et al., 2011, and references therein) – a sharp increase of the B_z component of the magnetic field in the vicinity of the magnetotail neutral plane. This B_z increase is accompanied by a burst of the elec-

tric field with the magnitude of about $\sim 10 \text{ mV m}^{-1}$ (see, e.g. Nakamura et al., 2009; Runov et al., 2011). DFs often propagate towards the Earth. Based on numerical modelling, DFs are associated with the spontaneous magnetic reconnection in the magnetotail (e.g. Sitnov et al., 2009). Geometry and parameters of DFs change only slightly on the course of their Earthward motion (Runov et al., 2009). The shape of a DF is supported by the dawn-dusk ion and electron currents at the front (see Runov et al., 2011; Schmid et al., 2011, and references therein). Therefore, one could assume the existence of two particle populations: trapped (or captured) particles moving with the DF and background plasma.

The role of DFs in particle acceleration is the subject of active investigations. First of all, the rapid increase of B_z leads to the betatron (or/and Fremi) acceleration of adiabatic electrons (see, e.g. Apatenkov et al., 2007; Fu et al., 2011). Nonadiabatic ions can gain some energy due to the reflection from the DF (Zhou et al., 2010). Magnetic field fluctuations near the front can provide the turbulent ion acceleration (Ono et al., 2009).

DF can be also presented as a moving nonlinear electromagnetic wave. Background ions could interact with such a wave in a resonance manner. It is well known that propagating a wave in the presence of the background magnetic field can capture background particles and accelerate them along the wave front (so called surfactron acceleration, originally proposed by Sagdeev, 1966). This mechanism was considered before for a shock wave (see, e.g. Zank et al., 1996; Simnett et al., 2005, and references therein). For harmonic electromagnetic waves the surfatron mechanism is investigated with the numerical modelling (Takeuchi et al., 1987), in the laboratory experiment (Yugami et al., 1996) and in the frame of the analytical theory (Neishtadt et al., 2009; Artemyev et al., 2010). The non-harmonic wave is considered by Takeuchi (2005, 2008), where term 'magnetic trapping' was introduced for the systems with an electromagnetic wave to

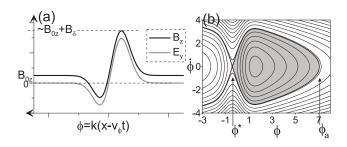


Fig. 1. Panel (a) demonstrates the model magnetic and electric fields. Panel (b) demonstrates the phase portrait of the Hamiltonian H_{ϕ} , grey colour denotes the oscillation region.

underline the difference with the classical surfatron mechanism proposed initially for an electrostatic wave.

In comparison with other mechanisms of particle acceleration by DF, the considered surfatron mechanism can produce a small population of ions with energy larger than 100 keV under magnetotail conditions. Betatron (and/or Fermi) mechanism (Apatenkov et al., 2007; Fu et al., 2011) can be considered only for adiabatic electrons. Reflection of nonadiabatic ions provides energy gain of a few keV (Zhou et al., 2010). Electromagnetic fluctuations lead to change in the power law of whole energy spectra (Ono et al., 2009). Therefore, effective acceleration of a small ion population could correspond only to the resonance particle interaction with DF.

In this paper, we study high energy particles observed near DFs. We develop the analytical model of the particle resonance acceleration by a DF and compare the observed data with the theoretical predictions.

2 Spacecraft data and methods

We collect the statistics of DFs observed by Interball-tail spacecraft during 1995–1998. Magnetic field data from the ASPI/MIF-M experiment (Klimov et al., 1997) and low energy (<24 keV) ion moments from the CORALL experiment (Yermolaev et al., 1997) are analysed to reveal DFs. High energy particles in the range 20–800 keV are measured with DOK-2 experiment (Lutsenko et al., 1998). DOK-2 has record energy resolution \sim 7–8 keV and is capable of observing fine structures in energy spectra (see, e.g. Lutsenko and Kudela, 1999). CORALL could underestimate the ion bulk flows along Earth-Sun direction due to the specific configuration. Therefore, all CORALL velocities are confirmed with electron moments, obtained from ELECTRON experiment (Sauvaud et al., 1997).

Between 1995 to 1998 Interball-tail crossed the magnetotail current sheet at the downtail distance of $-30 R_E < x < -11 R_E$. Due to the orbit, the Interball-tail can be inside the plasma sheet up to several hours. During such intervals, DOK-2 often observes the relatively narrow maxima in

Table 1. The list of events.

$ \begin{array}{c c c c c c c c c c c c c c c c c c c $
$ \begin{array}{c ccccccccccccccccccccccccccccccccccc$
$\begin{array}{cccccccccccccccccccccccccccccccccccc$
712 Dec1996:14:10-14:2024.81585.14812 Dec1996:14:15-14:1839.61923.13912 Dec1996:14:20-14:2139.61642.671012 Dec1996:14:20-14:2139.61522.471212 Dec1996:15:30-15:5021.615815.41312 Dec1996:16:30-16:5021.6939.081412 Dec1996:16:55-17:02242329.061512 Dec1996:17:03-17:062427110.61612 Dec1996:17:05-17:1024632.461712 Dec1996:17:25-17:4023.21125.471812 Dec1996:17:55-17:5723.220710.11112 Dec1996:17:55-17:5723.220710.12112 Dec1996:17:57-18:0023.21085.272212 Dec1996:18:05-18:1037.21924.172312 Dec1996:19:15-19:2334.81003.262510 Nov1997:0:30-00:50581212.362610 Nov1997:0:40-04:2267.2711.54272 Dec1997:14:40-14:5015
812 Dec 1996: 14:15–14:1839.61923.13912 Dec 1996: 14:18–14:1939.61642.671012 Dec 1996: 14:20–14:2139.61842.991112 Dec 1996: 14:21–14:2239.61522.471212 Dec 1996: 15:30–15:5021.615815.41312 Dec 1996: 16:55–17:02242329.061512 Dec 1996: 16:55–17:02242329.061512 Dec 1996: 17:06–17:1024632.461712 Dec 1996: 17:25–17:4023.21125.471812 Dec 1996: 17:55–17:5723.220710.12112 Dec 1996: 17:55–17:5723.220710.12112 Dec 1996: 17:57–18:0023.21085.272212 Dec 1996: 18:05–18:1037.21924.172312 Dec 1996: 19:15–19:2334.81003.262510 Nov 1997: 04:10–04:2267.2711.54272 Dec 1996: 19:15–19:2334.81003.262510 Nov 1997: 04:10–04:2267.2711.54272 Dec 1997: 14:06–14:1024712.77282 Dec 1997: 07:40–07:5512866.72305 Nov 1998: 08:30–08:4046.4581.42315 Nov 1998: 08:30–12:402 <t< td=""></t<>
912 Dec 1996: $14:18-14:19$ 39.61642.671012 Dec 1996: $14:20-14:21$ 39.61842.991112 Dec 1996: $15:30-15:50$ 21.615815.41312 Dec 1996: $16:30-16:50$ 21.6939.081412 Dec 1996: $16:55-17:02$ 242329.061512 Dec 1996: $17:03-17:06$ 2427110.61612 Dec 1996: $17:05-17:10$ 24632.461712 Dec 1996: $17:25-17:40$ 23.21125.471812 Dec 1996: $17:25-17:50$ 1.53764.001912 Dec 1996: $17:55-17:57$ 23.220710.12112 Dec 1996: $17:55-17:57$ 23.21085.272212 Dec 1996: $17:55-17:57$ 23.21085.272312 Dec 1996: $18:05-18:10$ 37.21924.172312 Dec 1996: $18:05-18:10$ 37.21924.172312 Dec 1996: $19:15-19:23$ 34.81003.262510 Nov 1997: $00:30-00:50$ 581212.362610 Nov 1997: $0:40-07:55$ 12866.72305 Nov 1998: $08:30-08:40$ 46.4581.42315 Nov 1998: $08:30-08:40$ 46.4581.42315 Nov 1998: $08:30-08:40$ 46.4581.4231
1012 Dec 1996: $14:20-14:21$ 39.61842.991112 Dec 1996: $14:21-14:22$ 39.61522.471212 Dec 1996: $15:30-15:50$ 21.615815.41312 Dec 1996: $16:30-16:50$ 21.6939.081412 Dec 1996: $16:55-17:02$ 242329.061512 Dec 1996: $17:03-17:06$ 2427110.61612 Dec 1996: $17:25-17:40$ 23.21125.471812 Dec 1996: $17:25-17:50$ 1.53764.001912 Dec 1996: $17:55-17:57$ 23.220710.12112 Dec 1996: $17:55-17:57$ 23.220710.12112 Dec 1996: $17:57-18:00$ 23.21085.272212 Dec 1996: $18:05-18:10$ 37.21924.172312 Dec 1996: $18:10-18:15$ 361594.142412 Dec 1996: $19:15-19:23$ 34.81003.262510 Nov 1997: $00:30-00:50$ 581212.362610 Nov 1997: $01:40-04:22$ 67.2711.54272 Dec 1997: $14:40-14:50$ 15325.00296 Dec 1997: $07:40-07:55$ 12866.72305 Nov 1998: $08:30-08:40$ 46.4581.42315 Nov 1998: $09:40-09:50$ 44.8521.69325
1112 Dec 1996: $14:21-14:22$ 39.61522.471212 Dec 1996: $15:30-15:50$ 21.615815.41312 Dec 1996: $16:30-16:50$ 21.6939.081412 Dec 1996: $16:55-17:02$ 242329.061512 Dec 1996: $17:03-17:06$ 2427110.61612 Dec 1996: $17:06-17:10$ 24632.461712 Dec 1996: $17:25-17:40$ 23.21125.471812 Dec 1996: $17:52-17:50$ 1.53764.001912 Dec 1996: $17:52-17:55$ 21.6807.812012 Dec 1996: $17:55-17:57$ 23.220710.12112 Dec 1996: $17:57-18:00$ 23.21085.272212 Dec 1996: $18:05-18:10$ 37.21924.172312 Dec 1996: $18:10-18:15$ 361594.142412 Dec 1996: $19:15-19:23$ 34.81003.262510 Nov 1997: $04:10-04:22$ 67.2711.54272 Dec 1997: $14:06-14:10$ 24712.77282 Dec 1997: $14:06-14:10$ 245325.00296 Dec 1997: $07:40-07:55$ 12866.72305 Nov 1998: $08:30-08:40$ 46.4581.42315 Nov 1998: $09:40-09:50$ 44.8521.6932<
121212Dec1996:15:30-15:5021.615815.41312Dec1996:16:30-16:5021.6939.081412Dec1996:16:55-17:02242329.061512Dec1996:17:06-17:1024632.461712Dec1996:17:25-17:4023.21125.471812Dec1996:17:52-17:501.53764.001912Dec1996:17:52-17:5723.220710.12112Dec1996:17:57-18:0023.21085.272212Dec1996:18:05-18:1037.21924.172312Dec1996:18:15-19:2334.81003.262510Nov1997:00:30-00:50581212.362610Nov1997:04:10-04:2267.2711.54272Dec1997:14:40-14:5015325.00296Dec1997:07:40-07:5512866.72305Nov1998:09:40-09:5044.8521.69325Nov1998:09:40-09:5044.8521.69335Nov1998:10:15-10:
1312 Dec1996:16:30-16:5021.6939.081412 Dec1996:16:55-17:02242329.061512 Dec1996:17:03-17:062427110.61612 Dec1996:17:06-17:1024632.461712 Dec1996:17:25-17:4023.21125.471812 Dec1996:17:52-17:501.53764.001912 Dec1996:17:52-17:5723.220710.12112 Dec1996:17:57-18:0023.21085.272212 Dec1996:18:05-18:1037.21924.172312 Dec1996:18:10-18:15361594.142412 Dec1996:19:15-19:2334.81003.262510 Nov1997:00:30-00:50581212.362610 Nov1997:04:10-04:2267.2711.54272 Dec1997:14:06-14:1024712.77282 Dec1997:07:40-07:5512866.72305 Nov1998:08:30-08:4046.4581.42315 Nov1998:09:40-09:5044.8521.69325 Nov1998:09:40-09:5044.852
1412 Dec 1996: $16:55-17:02$ 242329.061512 Dec 1996: $17:03-17:06$ 2427110.61612 Dec 1996: $17:06-17:10$ 24632.461712 Dec 1996: $17:25-17:40$ 23.21125.471812 Dec 1996: $17:52-17:50$ 1.53764.001912 Dec 1996: $17:52-17:55$ 21.6807.812012 Dec 1996: $17:55-17:57$ 23.220710.12112 Dec 1996: $17:57-18:00$ 23.21085.272212 Dec 1996: $18:05-18:10$ 37.21924.172312 Dec 1996: $18:10-18:15$ 361594.142412 Dec 1996: $19:15-19:23$ 34.81003.262510 Nov 1997: $00:30-00:50$ 581212.362610 Nov 1997: $04:10-04:22$ 67.2711.54272 Dec 1997: $14:06-14:10$ 24712.77282 Dec 1997: $07:40-07:55$ 12866.72305 Nov 1998: $08:30-08:40$ 46.4581.42315 Nov 1998: $09:40-09:50$ 44.8521.69325 Nov 1998: $10:15-10:25$ 48851.66335 Nov 1998: $10:15-10:25$ 48851.66335 Nov 1998: $12:30-12:40$ 22.4714.62359 Nov 1998: 0
1512 Dec 1996: 17:03-17:062427110.61612 Dec 1996: 17:06-17:1024632.461712 Dec 1996: 17:25-17:4023.21125.471812 Dec 1996: 17:52-17:501.53764.001912 Dec 1996: 17:52-17:5521.6807.812012 Dec 1996: 17:55-17:5723.220710.12112 Dec 1996: 17:57-18:0023.21085.272212 Dec 1996: 18:05-18:1037.21924.172312 Dec 1996: 18:10-18:15361594.142412 Dec 1996: 19:15-19:2334.81003.262510 Nov 1997: 00:30-00:50581212.362610 Nov 1997: 04:10-04:2267.2711.54272 Dec 1997: 14:06-14:1024712.77282 Dec 1997: 07:40-07:5512866.72305 Nov 1998: 08:30-08:4046.4581.42315 Nov 1998: 09:40-09:5044.8521.69325 Nov 1998: 10:15-10:2548851.66335 Nov 1998: 12:30-12:4022.4714.62359 Nov 1998: 02:20-02:2724.8862.80369 Nov 1998: 02:27-02:32241214.72379 Nov 1998: 02:37-02:45581
1612 Dec 1996: 17:06-17:1024632.461712 Dec 1996: 17:25-17:4023.21125.471812 Dec 1996: 17:45-17:501.53764.001912 Dec 1996: 17:52-17:5521.6807.812012 Dec 1996: 17:55-17:5723.220710.12112 Dec 1996: 17:57-18:0023.21085.272212 Dec 1996: 18:05-18:1037.21924.172312 Dec 1996: 18:10-18:15361594.142412 Dec 1996: 19:15-19:2334.81003.262510 Nov 1997: 00:30-00:50581212.362610 Nov 1997: 04:10-04:2267.2711.54272 Dec 1997: 14:06-14:1024712.77282 Dec 1997: 07:40-07:5512866.72305 Nov 1998: 08:30-08:4046.4581.42315 Nov 1998: 09:40-09:5044.8521.69325 Nov 1998: 10:15-10:2548851.66335 Nov 1998: 12:30-12:4022.4714.62359 Nov 1998: 02:20-02:2724.8862.80369 Nov 1998: 02:27-02:32241214.72379 Nov 1998: 02:37-02:45581122.19389 Nov 1998: 02:37-02:455811
1712 Dec 1996: 17:25-17:4023.21125.471812 Dec 1996: 17:45-17:501.53764.001912 Dec 1996: 17:52-17:5521.6807.812012 Dec 1996: 17:55-17:5723.220710.12112 Dec 1996: 17:57-18:0023.21085.272212 Dec 1996: 18:05-18:1037.21924.172312 Dec 1996: 18:10-18:15361594.142412 Dec 1996: 19:15-19:2334.81003.262510 Nov 1997: 00:30-00:50581212.362610 Nov 1997: 04:10-04:2267.2711.54272 Dec 1997: 14:06-14:1024712.77282 Dec 1997: 07:40-07:5512866.72305 Nov 1998: 08:30-08:4046.4581.42315 Nov 1998: 09:40-09:5044.8521.69325 Nov 1998: 10:15-10:2548851.66335 Nov 1998: 11:00-11:1024.8712.31345 Nov 1998: 02:20-02:2724.8862.80369 Nov 1998: 02:27-02:32241214.72379 Nov 1998: 02:37-02:45581122.19389 Nov 1998: 02:37-02:45581122.19391 Dec 1998: 12:00-12:1037.2
1812 Dec1996:17:45–17:501.53764.001912 Dec1996:17:52–17:5521.6807.812012 Dec1996:17:55–17:5723.220710.12112 Dec1996:17:57–18:0023.21085.272212 Dec1996:18:05–18:1037.21924.172312 Dec1996:18:10–18:15361594.142412 Dec1996:19:15–19:2334.81003.262510 Nov1997:00:30–00:50581212.362610 Nov1997:04:10–04:2267.2711.54272 Dec1997:14:06–14:1024712.77282 Dec1997:14:40–14:5015325.00296 Dec1997:07:40–07:5512866.72305 Nov1998:08:30–08:4046.4581.42315 Nov1998:09:40–09:5044.8521.69325 Nov1998:10:15–10:2548851.66335 Nov1998:12:30–12:4022.4714.62359 Nov1998:02:27–02:32241214.72379 Nov1998:02:37–02:4558112 <t< td=""></t<>
1912 Dec 1996: 17:52–17:5521.6807.812012 Dec 1996: 17:55–17:5723.220710.12112 Dec 1996: 17:57–18:0023.21085.272212 Dec 1996: 18:05–18:1037.21924.172312 Dec 1996: 18:10–18:15361594.142412 Dec 1996: 19:15–19:2334.81003.262510 Nov 1997: 00:30–00:50581212.362610 Nov 1997: 04:10–04:2267.2711.54272 Dec 1997: 14:06–14:1024712.77282 Dec 1997: 07:40–07:5512866.72305 Nov 1998: 08:30–08:4046.4581.42315 Nov 1998: 09:40–09:5044.8521.69325 Nov 1998: 10:15–10:2548851.66335 Nov 1998: 11:00–11:1024.8712.31345 Nov 1998: 02:20–02:2724.8862.80369 Nov 1998: 02:27–02:32241214.72379 Nov 1998: 02:37–02:45581122.19389 Nov 1998: 02:37–02:45581122.19391 Dec 1998: 12:00–12:1037.2681.48
2012 Dec 1996: 17:55–17:572 3.2 207 10.1 2112 Dec 1996: 17:57–18:002 3.2 108 5.27 2212 Dec 1996: 18:05–18:103 7.2 192 4.17 2312 Dec 1996: 18:10–18:1536 159 4.14 2412 Dec 1996: 19:15–19:233 4.8 100 3.26 2510 Nov 1997: 00:30–00:5058 121 2.36 2610 Nov 1997: 04:10–04:226 7.2 71 1.54 272 Dec 1997: 14:06–14:1024 71 2.77 282 Dec 1997: 07:40–07:551286 6.72 305 Nov 1998: 08:30–08:404 6.4 58 1.42 315 Nov 1998: 09:40–09:504 4.8 52 1.69 325 Nov 1998: 10:15–10:254885 1.66 335 Nov 1998: 11:00–11:102 4.8 71 2.31 345 Nov 1998: 02:20–02:272 4.8 86 2.80 369 Nov 1998: 02:27–02:322 4 121 4.72 379 Nov 1998: 02:37–02:4558 112 2.19 389 Nov 1998: 02:37–02:4558 112 2.19 391 Dec 1998: 12:00–12:103 7.2 68 1.48
$\begin{array}{cccccccccccccccccccccccccccccccccccc$
2212 Dec 1996: $18:05-18:10$ 37.21924.172312 Dec 1996: $18:10-18:15$ 361594.142412 Dec 1996: $19:15-19:23$ 34.81003.262510 Nov 1997: $00:30-00:50$ 581212.362610 Nov 1997: $04:10-04:22$ 67.2711.54272 Dec 1997: $14:06-14:10$ 24712.77282 Dec 1997: $14:40-14:50$ 15325.00296 Dec 1997: $07:40-07:55$ 12866.72305 Nov 1998: $08:30-08:40$ 46.4581.42315 Nov 1998: $09:40-09:50$ 44.8521.69325 Nov 1998: $10:15-10:25$ 48851.66335 Nov 1998: $11:00-11:10$ 24.8712.31345 Nov 1998: $12:30-12:40$ 22.4714.62359 Nov 1998: $02:27-02:32$ 241214.72379 Nov 1998: $02:37-02:45$ 581122.19389 Nov 1998: $04:05-04:20$ 481583.09391 Dec 1998: $12:00-12:10$ 37.2681.48
$\begin{array}{cccccccccccccccccccccccccccccccccccc$
296 Dec 1997: 07:40–07:5512866.72305 Nov 1998: 08:30–08:4046.4581.42315 Nov 1998: 09:40–09:5044.8521.69325 Nov 1998: 10:15–10:2548851.66335 Nov 1998: 11:00–11:1024.8712.31345 Nov 1998: 02:20–02:2724.8862.80369 Nov 1998: 02:27–02:32241214.72379 Nov 1998: 02:37–02:45581122.19389 Nov 1998: 04:05–04:20481583.09391 Dec 1998: 12:00–12:1037.2681.48
30 5 Nov 1998: 08:30–08:40 4 6.4 58 1.42 31 5 Nov 1998: 09:40–09:50 4 4.8 52 1.69 32 5 Nov 1998: 10:15–10:25 4 8 85 1.66 33 5 Nov 1998: 11:00–11:10 2 4.8 71 2.31 34 5 Nov 1998: 12:30–12:40 2 2.4 71 4.62 35 9 Nov 1998: 02:20–02:27 2 4.8 86 2.80 36 9 Nov 1998: 02:27–02:32 2 4 121 4.72 37 9 Nov 1998: 02:37–02:45 5 8 112 2.19 38 9 Nov 1998: 04:05–04:20 4 8 158 3.09 39 1 Dec 1998: 12:00–12:10 3 7.2 68 1.48
315 Nov 1998: 09:40-09:5044.8521.69325 Nov 1998: 10:15-10:2548851.66335 Nov 1998: 11:00-11:1024.8712.31345 Nov 1998: 12:30-12:4022.4714.62359 Nov 1998: 02:20-02:2724.8862.80369 Nov 1998: 02:27-02:32241214.72379 Nov 1998: 02:37-02:45581122.19389 Nov 1998: 04:05-04:20481583.09391 Dec 1998: 12:00-12:1037.2681.48
32 5 Nov 1998: 10:15–10:25 4 8 85 1.66 33 5 Nov 1998: 11:00–11:10 2 4.8 71 2.31 34 5 Nov 1998: 12:30–12:40 2 2.4 71 4.62 35 9 Nov 1998: 02:20–02:27 2 4.8 86 2.80 36 9 Nov 1998: 02:27–02:32 2 4 121 4.72 37 9 Nov 1998: 02:37–02:45 5 8 112 2.19 38 9 Nov 1998: 04:05–04:20 4 8 158 3.09 39 1 Dec 1998: 12:00–12:10 3 7.2 68 1.48
33 5 Nov 1998: 11:00-11:10 2 4.8 71 2.31 34 5 Nov 1998: 12:30-12:40 2 2.4 71 4.62 35 9 Nov 1998: 02:20-02:27 2 4.8 86 2.80 36 9 Nov 1998: 02:27-02:32 2 4 121 4.72 37 9 Nov 1998: 02:37-02:45 5 8 112 2.19 38 9 Nov 1998: 04:05-04:20 4 8 158 3.09 39 1 Dec 1998: 12:00-12:10 3 7.2 68 1.48
34 5 Nov 1998: 12:30–12:40 2 2.4 71 4.62 35 9 Nov 1998: 02:20–02:27 2 4.8 86 2.80 36 9 Nov 1998: 02:27–02:32 2 4 121 4.72 37 9 Nov 1998: 02:37–02:45 5 8 112 2.19 38 9 Nov 1998: 04:05–04:20 4 8 158 3.09 39 1 Dec 1998: 12:00–12:10 3 7.2 68 1.48
35 9 Nov 1998: 02:20-02:27 2 4.8 86 2.80 36 9 Nov 1998: 02:27-02:32 2 4 121 4.72 37 9 Nov 1998: 02:37-02:45 5 8 112 2.19 38 9 Nov 1998: 04:05-04:20 4 8 158 3.09 39 1 Dec 1998: 12:00-12:10 3 7.2 68 1.48
369 Nov 1998: 02:27-02:32241214.72379 Nov 1998: 02:37-02:45581122.19389 Nov 1998: 04:05-04:20481583.09391 Dec 1998: 12:00-12:1037.2681.48
379 Nov 1998: 02:37-02:45581122.19389 Nov 1998: 04:05-04:20481583.09391 Dec 1998: 12:00-12:1037.2681.48
389 Nov 1998: 04:05–04:20481583.09391 Dec 1998: 12:00–12:1037.2681.48
39 1 Dec 1998: 12:00–12:10 3 7.2 68 1.48
40 1 Dec 1998: 13:05–13:15 2 4.8 116 3.78
41 1 Dec 1998: 14:40–14:50 2 2.4 93 6.05
42 9 Dec 1998: 07:20–07:40 2 1.6 141 13.8
43 12 Dec 1998: 16:50–17:00 3 1.8 96 8.33
44 12 Dec 1998: 17:05–17:20 3 2.4 131 8.53
45 12 Dec 1998: 18:10–18:25 3 4.8 58 1.89
46 12 Dec 1998: 20:45–21:00 2.5 3 147 7.66
47 12 Dec 1998: 21:35–21:45 2 3.2 185 9.03
48 12 Dec 1998: 21:45–21:50 2 2.4 165 10.7
49 20 Dec 1998: 09:45–10:00 2 2 74 5.74
50 20 Dec 1998: 11:15–11:35 5 3 117 6.10
51 20 Dec 1998: 12:35–12:45 2 4.8 224 7.29

the energy spectra close to $\sim 100-200 \text{ keV}$ (Lutsenko et al., 2008). We collect the dataset of simultaneous observations of DFs and bursts of energetic ions. All DFs are observed in

the vicinity of the neutral sheet (B_x is small). For each event, we estimate the value of the background magnetic field B_{0z} (the value of B_z in the vicinity of the neutral plane before the DF), the amplitude of the ion bulk velocity V_x during the DF, the corresponding electric field $E_y^* = -B_{0z}V_x/c$ and the energy W related to the observed maximum of the high energy ion flux (see Fig. 4). The list of DF observations with the main parameters is given in Table 1. Below, we propose the resonance mechanism to describe the ion acceleration up to the energy ~100–300 keV without strong scattering.

3 Theoretical model of particle acceleration

This section is devoted to the description of the resonance ion acceleration by the DF. We use a simplified model geometry: the particle motion is described in the approximation of the neutral plane. Only the single component of the magnetic field $B_z = B_{0z} + \delta B_z(x,t)$ is taken into account. Here $\delta B_z(x,t) = -B_{\delta}f(\phi)$ corresponds to the DF, argument $\phi = k(x - v_{\phi}t)$ describes the direction of DF propagation, 1/k and v_{ϕ} are the DF thickness and the earthward velocity. Background magnetic field B_{0z} is assumed to be a constant. This assumption is reasonable if time of particle acceleration is much smaller than L_x/v_{ϕ} , where L_x is the spatial scale of B_{0z} variation along the x-axis in the Earth's magnetotail. Below, we demonstrate that this condition is satisfied. The single component of the electric field is $\delta E_y(\phi) = -\frac{v_\phi}{c} B_\delta f(\phi)$ accordingly to the Maxwell equations $(\operatorname{curl}(\delta E \boldsymbol{e}_{y}) = -\boldsymbol{e}_{z} \frac{1}{c} \frac{\partial \delta B}{\partial t}$, $\operatorname{div}(\delta E \boldsymbol{e}_{y}) = 0$). We assume $f(\phi) = \phi \exp(-(\phi + \phi_{0})^{2})$ and introduce the dimensionless parameter $h = B_{\delta}/B_{z0} > 1$. Figure 1a shows the profiles of $B_{\rm z}$ and $\delta E_{\rm y}$ as functions of ϕ .

In previous publications, the analytical model of the surfatron acceleration was proposed for the similar system, but with $f(\phi) = \sin\phi$ (Takeuchi et al., 1987; Neishtadt et al., 2009) and with $f(\phi) = \tanh\phi$ (Takeuchi, 2005). Here, we consider the profile of magnetic field δB_z close to one described by Takeuchi (2008).

The equations of the nonrelativistic ion motion have the following form (we neglect the motion along z-direction):

$$\begin{cases} \dot{u}_{x} = (1 - hf(\phi))u_{y} \\ \dot{u}_{y} = -u_{\phi}hf(\phi) - (1 - hf(\phi))u_{x} \end{cases}$$
(1)

Here, we introduce the dimensionless variables: $t \to t\omega_n$, $u = v/v_0$, particle coordinates $r \to r\omega_n/v_0$, $\kappa = kv_0/\omega_n$, $u_{\phi} = v_{\phi}/v_0$, where $\omega_n = qB_{0z}/mc$, q is charge and m is mass, v_0 is the particle thermal velocity. Far from the DF (when $\phi \gg 1$ and $f(\phi) \sim 0$) the particle rotates around the Larmor circle: $\dot{u}_x = u_y$ and $\dot{u}_y = -u_x$. If this circle in the velocity space is intersected by the line $u_x = u_{\phi}$ (the condition of the Cherenkov resonance), then the particle can interact with the DF in a resonance manner. For such particle $\dot{\phi} = \kappa (u_x - u_{\phi}) \sim 0$ and we can rewrite system (1) near the resonance:

$$\begin{cases} \ddot{\phi} = \kappa u_{y} \left(1 - h\phi e^{-(\phi + \phi_{0})^{2}} \right) \\ \dot{u}_{y} = -u_{\phi} \end{cases}$$
(2)

Here, we assume that $\kappa \gg 1$ (v_0 is large enough) and the variable ϕ changes faster than v_y . In this case, we can write the Hamiltonian for ϕ : $H_{\phi} = \frac{1}{2}\dot{\phi}^2 + \kappa u_y(\phi - h\Psi(\phi))$, where $\Psi(\phi) = \frac{1}{2}e^{-(\phi+\phi_0)^2} + \frac{\sqrt{\pi}}{2}\phi_0 \operatorname{erf}(\phi+\phi_0)$. The phase portrait of the Hamiltonian H_{ϕ} is shown in Fig. 1b. There are the so called oscillation regions (marked by the grey colour) and the transient regions. A particle captured into the oscillation region moves with the DF ($\dot{\phi}$ oscillates around zero) and absolute value of its velocity u_y increases according to the second equation in Eq. (2). The boundary of the oscillation region is called a separatrix. If the area bounded by the separatrix, *S*, grows with time then particles from the transient region can be captured inside the oscillation region. The expression for *S* can be written as (Neishtadt et al., 2009; Artemyev et al., 2010):

$$S = \sqrt{2} \oint \sqrt{H_{\phi} - \kappa u_{y}(\phi - h\Psi(\phi))} d\phi = \sqrt{2\kappa |u_{y}|} \int_{\phi^{*}}^{\phi_{a}} \sqrt{|\phi^{*} - \phi - h(\Psi(\phi^{*}) - \Psi(\phi))|} d\phi$$
(3)

Here ϕ^* is the ϕ value in the saddle point and ϕ_a is shown in Fig. 1b. The line $u_x = u_{\phi}$ intersects the Larmor circle in two points (with positive and negative u_y). However, only if u_y is negative, the area $S \sim \sqrt{|u_y|} \sim \sqrt{|u_{0y} - tu_{\phi}|}$ grows with time (here u_{0y} is a value of u_y just after the capture). Therefore, particles can be captured only in one point. Modelling of the capture is demonstrated in Fig. 2. We integrate system (1) numerically. Initially the particle moves along the Larmor circle far from the DF. Then the DF comes and the particle is captured. The captured particle moves with the DF and is accelerated along the front $u_y \sim -t u_\phi$ (in the dimensional form $v_y \sim -v_\phi t \omega_n$). During the captured motion particle energy $\frac{1}{2}(u_x^2 + u_y^2)$ grows as $\sim \frac{1}{2}(v_{\phi}t)^2$. Particle motion inside the oscillation region results in periodical oscillations of u_y and y variables also presented in Fig. 2 (see descriptiop of these oscillations in Neishtadt et al., 2009; Artemyev et al., 2010)

4 Dipolarization fronts and high energy ions

In this section, we describe four examples of the DF observations by Interball-tail spacecraft. Magnetic field data are presented in Fig. 3. There is the typical increase of the normal component of the magnetic field B_z during the DF. The zones of DFs are marked by arrows showing also time intervals of observations of high energy ions by DOK-2. The corresponding energy spectra are shown in Fig. 4. The grey

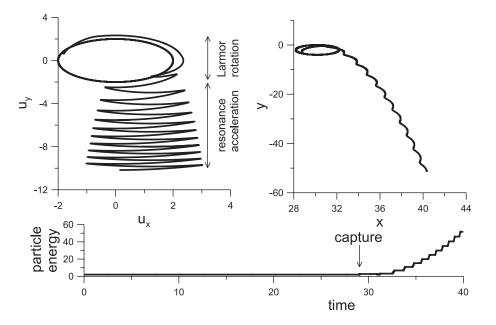


Fig. 2. The resonance particle trajectory is shown in the velocity and coordinate spaces. Also the particle energy $(u_x^2 + u_y^2)/2$ as a function of dimensionless time $t\omega_n$ is shown.

colour highlights the energy range where the increase of particle flux is observed. For the four observed events, energies are $W \sim 200$, 150, 125 and 75 keV, respectively.

If we consider the observed high energy particles as captured and accelerated population, we can estimate the "hidden" (not measured directly) parameters of DFs. We can derive the expression for the DF width along the dawn-dusk direction, $R_{\rm v}$.

The energy of captured particles is $\frac{1}{2}m(u_x^2 + u_y^2) \sim \frac{1}{2}mu_y^2 \sim \frac{1}{2}u_{\phi}^2t^2$ and in the dimensional form we have $W = \frac{1}{2}mv_{\phi}^2(\omega_n t)^2$. The corresponding spatial scale $R_y = \int v_y dt = \frac{1}{2}v_{\phi}\omega_n t^2$. Therefore, we can write:

$$R_{\rm y} = \frac{c}{v_{\phi}} \left(W / q B_{0\rm z} \right) = W / |q E_{\rm y}^*|$$

Thus, one can determine the spatial scale R_y from the estimates of W and $E_y^* = -(v_\phi/c)B_{0z}$. We assume that the DF velocity, v_ϕ is equal to bursts bulk flow velocity, V_x . For each event from Table 1, we obtain corresponding R_y . The distributions of observed W and estimated R_y are shown in Fig. 5. For the majority of DFs, the observed energies W are distributed in the range 75–200 keV. The mean value of the DF width is $\langle R_y \rangle \approx 6 R_E$.

Corresponding time of particle acceleration $\sim \sqrt{2R_y/v_\phi \omega_n}$ is much smaller than L_x/v_ϕ if

 $L_x > \sqrt{2R_y v_{\phi}/\omega_n} \sim 2 R_E$, where L_x is defined above. This condition is almost satisfied for $x \sim -25 R_E$, where our observations were made. Thus, we can consider $B_{0z} = \text{const.}$

Here, we should notice that the proposed mechanism of ion acceleration can describe the formation of the ion population with energy $\sim 100-300 \text{ keV}$ in considered the mag-

netic field configuration. However, the width of observed maxima of particle flux in the energy range could be related to some other effect (e.g. time-of-flight effect, see for details Lutsenko et al., 2008).

5 Discussion

In this paper, we propose the mechanism responsible for the formation of bursts of energetic ions in the Earth magnetotail based on the resonance interaction of particles with dipolarization fronts. However, we should mention another possible mechanism considered by Lutsenko et al. (2008) for the same type of data. Namely ions can gain energy due to acceleration by electrostatic and inductive electric fields in the course of the so called "current filament disruptions" (local magnetic reconnection). In this case, the increase of B_z is considered as a temporal event, but not as a spatially localized moving structure. In comparison with the mechanism proposed above, such disruptions correspond to a smaller spatial scale of the acceleration region and a larger value of the electric field. We estimate the electric field to be $\sim 5 \text{ mV m}^{-1}$ and the spatial scale to be $\sim 6 R_{\rm E}$, while Lutsenko et al. (2008) suggest that the electric field is five times larger and the spatial scale is five times smaller. The relation between these two mechanisms can be further investigated in numerical modelling: it is well known that magnetic reconnection (and corresponding current filament disruption) leads to the formation of the dipolarization front (Sitnov et al., 2009).

We develop the analytical model of the charged particles capture and acceleration by the DF. We assume that DFs propagate in the background plasma and particles from the background population can be captured. A particle can be captured if it has the resonance velocity near the DF, but not every resonance particle is captured. The capture is the probabilistic process and the capture probability $\Pi \sim u_{\phi}/\sqrt{\kappa}$ (see Neishtadt et al., 2009; Artemyev et al., 2010, and references therein). The value of Π is small due to the large κ and only a small part of the resonance population is actually captured.

In this paper, we describe the resonance acceleration only for ions. However, from a theoretical point-of-view electrons could also be captured. For ions the DF is a relatively fast and thin (along x) structure, while for electrons the DF is a slow (regarding their thermal motion) and thick structure. Therefore, to describe the electron interaction with the DF, another approach should be applied (see, e.g. Neishtadt et al., 2010).

To make all calculations more straightforward, we neglect the influence of B_x component on the ion motion and also assume the planar geometry of the DF. The first simplification is reasonable, because the investigation of the resonance wave-ion interaction in a complete model of a current sheet (with $B_x(z)$ and B_{0z}) reveals the similar effect of capture and acceleration (Vainchtein et al., 2004). The second simplification (neglecting curvature of the DF) could be understood because the detailed spacecraft observations demonstrate the positive curvature of the DF. The DF surface in (x,z)-plane could be approximated by a parabola $x \sim z^2$ (Runov et al., 2009). The theoretical model of the wave-particle resonance interaction shows that the particle acceleration is stable and particles do not leave the resonance in such a front curvature (Bulanov and Sakharov, 2000). We also neglect the wave activity near the DF and its influence on the particle acceleration. To support this simplification, we notice that the presence of an additional high-frequency noise could only limit the time of acceleration, but cannot stop the resonance interaction (Artemyev et al., 2010, 2011).

Obtained estimates of R_y in a fortunate case could be verified with the simultaneous observations of the DF by two spacecraft with different positions along the dawn-dusk direction. At 20 December 1998 (events 49 and 50 from the Table 1) Interball-tail was at $(-24, 12, -5) R_E$ and Geotail was at $(-14, 8, -3) R_E$. Both spacecraft observed the DF with the earthward direction of propagation: Interball-tail observed DFs first and Geotail a few minutes after because of the separation along the Earth-Sun direction (these data are not shown here). Our estimates for these events give $R_y \sim 6 R_E$ and the spacecraft separation along the dawn-dusk direction was about $4 R_E$. Therefore, our estimates do not contradict these two-spacecraft observations.

Due to the low time resolution of CORALL measurements, we could underestimate ion bulk velocity during the DF. Thus, electric field E_y^* could also be underestimated, while $R_y \sim 1/E_y^*$ could be overestimated. Unfortunately, the modern spacecraft missions (Cluster, THEMIS) do not have the high resolution energetic particle instrument. Therefore, we cannot apply our technique to data collected by these

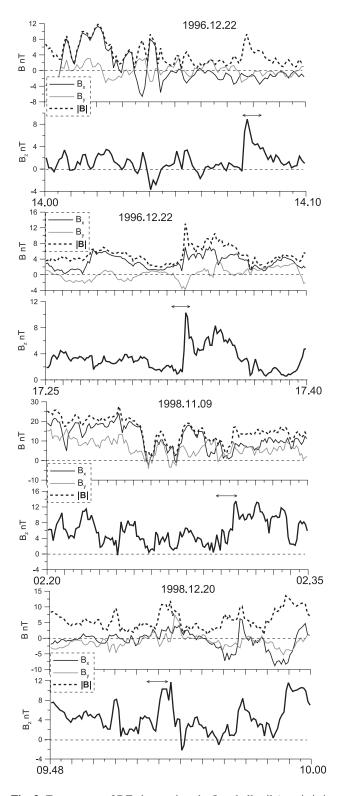


Fig. 3. Four events of DF observations by Interball-tail (x-axis is in UT). The date is given at the top of each panel.

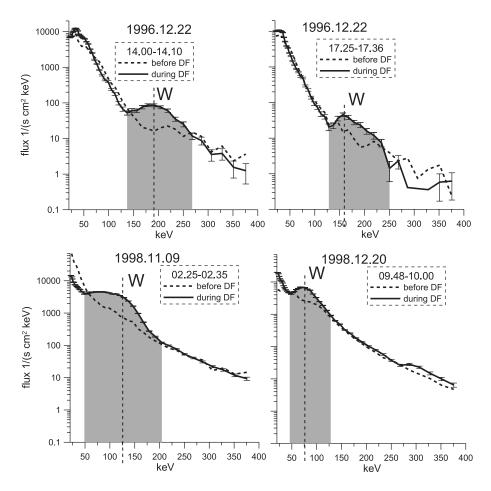


Fig. 4. Ion high-energy spectra for the events from Fig. 3. Bursts of energetic ions are marked by the grey colour.

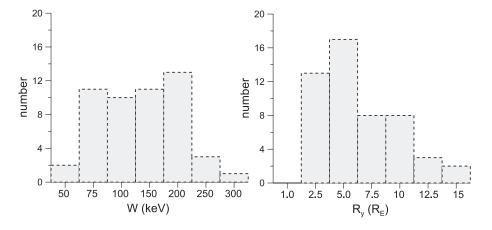


Fig. 5. The distributions of observed values of W and estimates of R_y .

missions. However, in the future, we plan to apply our model to study the resonance acceleration in the solar wind, where STEREO-A,B spacecraft also observe the bursts of energetic particles associated with the surfatron acceleration (Klassen et al., 2009).

6 Conclusions

In this paper, we study the resonance ion acceleration by DFs with the help of Interball-tail observations and the analytical model. We demonstrate that on the DF the bursts of energetic ions are observed with an average energy of

A. V. Artemyev et al.: Resonance acceleration by dipolarization fronts

about 100–200 keV. These high energy populations are described by the model of the resonance acceleration (the surfatron mechanism). We estimate the "hidden" (not measured directly) parameters of the DF by comparison between the model and observations: the width of DFs along the dawn-dusk direction is found to be $\sim 6 R_E$. The developed approach demonstrates that the combination of the analytical models and the observations of high-energy particle distributions could be a useful instrument for the investigation of mesoscale structures.

Acknowledgements. The authors are grateful to A. I. Neishatdt and A. A. Vasiliev for fruitful discussions and to both Reviewers for useful suggestions and comments. Authors would like to acknowledge Interball instrument teams ASPI/MIF-M, CORALL, ELECTRON and DOK-2 for excellent data. This work was supported by the Russian Foundation for Basic Research (projects no. 10-02-93114, 10-02-00135) and by the European Union Seventh Framework Programme [FP7/2007-2013] under grant agreement no. 269198 – Geoplasmas (Marie Curie International Research Staff Exchange Scheme).

Topical Editor R. Nakamura thanks two anonymous referees for their help in evaluating this paper.



The publication of this article is financed by CNRS-INSU.

References

- Apatenkov, S. V., Sergeev, V. A., Kubyshkina, M. V., Nakamura, R., Baumjohann, W., Runov, A., Alexeev, I., Fazakerley, A., Frey, H., Muhlbachler, S., Daly, P. W., Sauvaud, J.-A., Ganushkina, N., Pulkkinen, T., Reeves, G. D., and Khotyaintsev, Y.: Multi-spacecraft observation of plasma dipolarization/injection in the inner magnetosphere, Ann. Geophys., 25, 801–814, doi:10.5194/angeo-25-801-2007, 2007.
- Artemyev, A. V., Neishtadt, A. I., Zelenyi, L. M., and Vainchtein, D. L.: Adiabatic description of capture into resonance and surfatron acceleration of charged particles by electromagnetic waves, Chaos, 20, 043128, doi:10.1063/1.3518360, 2010.
- Artemyev, A., Vainchtein, D., Neishtadt, A., and Zelenyi, L.: Resonant acceleration of charged particles in the presence of random fluctuations, Phys. Rev. E, 84, 046213, doi:10.1103/PhysRevE.84.046213, 2011.
- Bulanov, S. V. and Sakharov, A. S.: Effect of the Magnetic Field on the Resonant Particle Acceleration, Plasma Physics Reports, 26, 1005–1014, doi:10.1134/1.1331136, 2000.
- Fu, H. S., Khotyaintsev, Y. V., André, M., and Vaivads, A.: Fermi and betatron acceleration of suprathermal electrons behind dipolarization fronts, Geophys. Res. Lett., 381, L16104, doi:10.1029/2011GL048528, 2011.
- Klassen, A., Gómez-Herrero, R., Müller-Mellin, R., Böttcher, S., Heber, B., Wimmer-Schweingruber, R., and Mason, G. M.:

STEREO/SEPT observations of upstream particle events: almost monoenergetic ion beams, Ann. Geophys., 27, 2077–2085, doi:10.5194/angeo-27-2077-2009, 2009.

- Klimov, S., Romanov, S., Amata, E., Blecki, J., Büchner, J., Juchniewicz, J., Rustenbach, J., Triska, P., Woolliscroft, L. J. C., Savin, S., Afanas'yev, Yu., de Angelis, U., Auster, U., Bellucci, G., Best, A., Farnik, F., Formisano, V., Gough, P., Grard, R., Grushin, V., Haerendel, G., Ivchenko, V., Korepanov, V., Lehmann, H., Nikutowski, B., Nozdrachev, M., Orsini, S., Parrot, M., Petrukovich, A., Rauch, J. L., Sauer, K., Skalsky, A., Slominski, J., Trotignon, J. G., Vojta, J., and Wronowski, R.: ASPI experiment: measurements of fields and waves on board the INTERBALL-1 spacecraft, Ann. Geophys., 15, 514–527, doi:10.1007/s00585-997-0514-3, 1997.
- Lutsenko, V. N. and Kudela, K.: Almost monoenergetic ions near the Earth's magnetosphere boundaries, Geophys. Res. Lett., 26, 413–416, doi:10.1029/1999GL900002, 1999.
- Lutsenko, V. N., Kudela, K., and Sarris, E. T.: The DOK-2 Experiment to Study Energetic Particles by the Tail Probe and Auroral Probe Satellites in the INTERBALL Project, Cosmic Research, 36, 98–107, 1998.
- Lutsenko, V. N., Gavrilova, E. A., and Grechko, T. V.: Statistics of fine dispersion structures events in energetic particle spectra: their origin and role in the outer magnetosphere, Ann. Geophys., 26, 2097–2110, doi:10.5194/angeo-26-2097-2008, 2008.
- Nakamura, R., Retinò, A., Baumjohann, W., Volwerk, M., Erkaev, N., Klecker, B., Lucek, E. A., Dandouras, I., André, M., and Khotyaintsev, Y.: Evolution of dipolarization in the near-Earth current sheet induced by Earthward rapid flux transport, Ann. Geophys., 27, 1743–1754, doi:10.5194/angeo-27-1743-2009, 2009.
- Neishtadt, A. I., Artemyev, A. V., Zelenyi, L. M., and Vainshtein, D. L.: Surfatron acceleration in electromagnetic waves with a low phase velocity, JETP Letters, 89, 441–447, doi:10.1134/S0021364009090045, 2009.
- Neishtadt, A. I., Artemyev, A. V., and Zelenyi, L. M.: Regular and chaotic charged particle dynamics in low frequency waves and role of separatrix crossings, Regular and Chaotic Dynamics, 15, 564–574, doi:10.1134/S1560354710040118, 2010.
- Ono, Y., Nosé, M., Christon, S. P., and Lui, A. T. Y.: The role of magnetic field fluctuations in nonadiabatic acceleration of ions during dipolarization, J. Geophys. Res., 114, 5209, doi:10.1029/2008JA013918, 2009.
- Runov, A., Angelopoulos, V., Sitnov, M. I., Sergeev, V. A., Bonnell, J., McFadden, J. P., Larson, D., Glassmeier, K.-H., and Auster, U.: THEMIS observations of an earthwardpropagating dipolarization front, Geophys. Res. Lett., 36, L14106, doi:10.1029/2009GL038980, 2009.
- Runov, A., Angelopoulos, V., Zhou, X.-Z., Zhang, X.-J., Li, S., Plaschke, F., and Bonnell, J.: A THEMIS multicase study of dipolarization fronts in the magnetotail plasma sheet, J. Geophys. Res., 116, A05216, doi:10.1029/2010JA016316, 2011.
- Sagdeev, R. Z.: Reviews of Plasma Physics, vol. 4, Consultants Bureau, New York, 1st edn., 1966.
- Sauvaud, J.-A., Koperski, P., Beutier, T., Barthe, H., Aoustin, C., Thocaven, J. J., Rouzaud, J., Penou, E., Vaisberg, O., and Borodkova, N.: The INTERBALL-Tail ELECTRON experiment: initial results on the low-latitude boundary layer of the dawn magnetosphere, Ann. Geophys., 15, 587–595, doi:10.1007/s00585-

997-0587-z, 1997.

- Schmid, D., Volwerk, M., Nakamura, R., Baumjohann, W., and Heyn, M.: A statistical and event study of magnetotail dipolarization fronts, Ann. Geophys., 29, 1537–1547, doi:10.5194/angeo-29-1537-2011, 2011.
- Sharma, A. S., Nakamura, R., Runov, A., Grigorenko, E. E., Hasegawa, H., Hoshino, M., Louarn, P., Owen, C. J., Petrukovich, A., Sauvaud, J.-A., Semenov, V. S., Sergeev, V. A., Slavin, J. A., Sonnerup, B. U. Ö., Zelenyi, L. M., Fruit, G., Haaland, S., Malova, H., and Snekvik, K.: Transient and localized processes in the magnetotail: a review, Ann. Geophys., 26, 955–1006, doi:10.5194/angeo-26-955-2008, 2008.
- Simnett, G. M., Sakai, J.-I., and Forsyth, R. J.: Proton and electron acceleration by quasi-perpendicular fast magnetosonic shocks in interplanetary space, Astronomy and Astrophysics, 440, 759– 766, doi:10.1051/0004-6361:20040229, 2005.
- Sitnov, M. I., Swisdak, M., and Divin, A. V.: Dipolarization fronts as a signature of transient reconnection in the magnetotail, J. Geophys. Res., 114, A04202, doi:10.1029/2008JA013980, 2009.
- Takeuchi, S.: New particle accelerations by magnetized plasma shock waves, Physics of Plasmas, 12, 102901, doi:10.1063/1.2080520, 2005.
- Takeuchi, S.: Magnetic Trapping Acceleration in Interplanetary Plasmas, in: International Cosmic Ray Conference, vol. 2 of International Cosmic Ray Conference, pp. 243–246, 2008.

- Takeuchi, S., Sakai, K., Matsumoto, M., and Sugihara, R.: Unlimited acceleration of a charged particle by an electromagnetic wave with a purely transverse electric field, Physics Letters A, 122, 257–261, doi:10.1016/0375-9601(87)90818-8, 1987.
- Vainchtein, D. L., Rovinsky, E. V., Zelenyi, L. M., and Neishtadt, A. I.: Resonances and Particle Stochastization in Nonhomogeneous Electromagnetic Fields, J. NonLinear Sci., 14, 173–205, doi:10.1007/s00332-003-0576-7, 2004.
- Yermolaev, Yu. I., Fedorov, A. O., Vaisberg, O. L., Balebanov, V. M., Obod, Yu. A., Jimenez, R., Fleites, J., Llera, L., and Omelchenko, A. N.: Ion distribution dynamics near the Earth's bow shock: first measurements with the 2D ion energy spectrometer CORALL on the INTERBALL/Tail-probe satellite, Ann. Geophys., 15, 533–541, doi:10.1007/s00585-997-0533-0, 1997.
- Yugami, N., Kikuta, K., and Nishida, Y.: Electron Acceleration by a Transverse Electromagnetic Wave Supplemented with a Crossed Static Magnetic Field, Phys. Rev. Lett., 76, 1635–1638, doi:10.1103/PhysRevLett.76.1635, 1996.
- Zank, G. P., Pauls, H. L., Cairns, I. H., and Webb, G. M.: Interstellar pickup ions and quasi-perpendicular shocks: Implications for the termination shock and interplanetary shocks, J. Geophys. Res., 101, 457–478, doi:10.1029/95JA02860, 1996.
- Zhou, X., Angelopoulos, V., Sergeev, V. A., and Runov, A.: Accelerated ions ahead of earthward propagating dipolarization fronts, J. Geophys. Res., 115, A00I03, doi:10.1029/2010JA015481, 2010.